Creating Eye-Catching Graphics and Videos with Canva

Agenda



Getting Started



Navigating Canva



Design Basics



Templates



Time Saving Tips



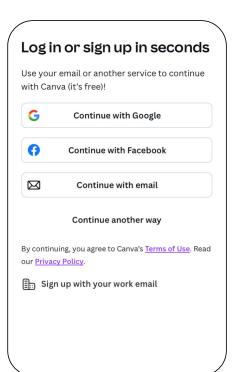
Videos

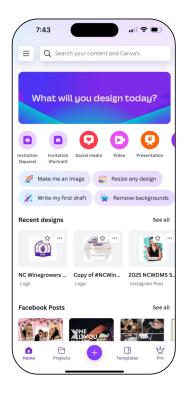
Getting Started

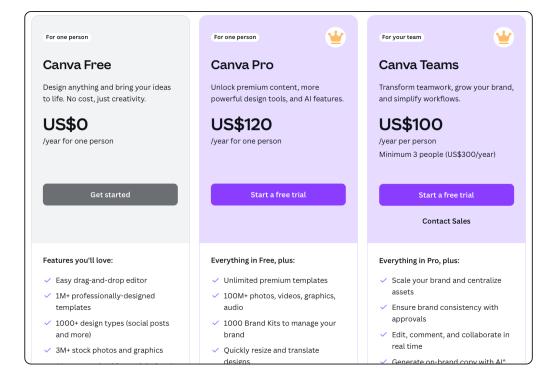
• Go to https://canva.com">https://canva.com

Log in

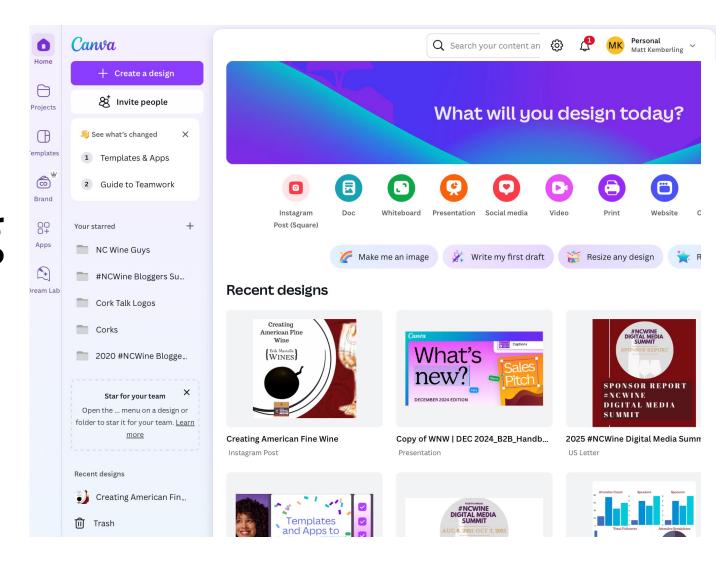
Sign up



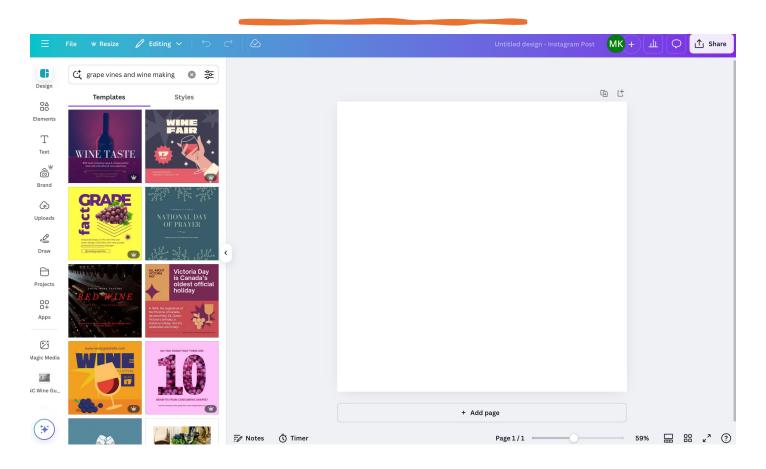




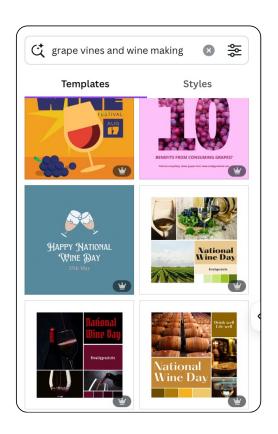
Navigating Canva

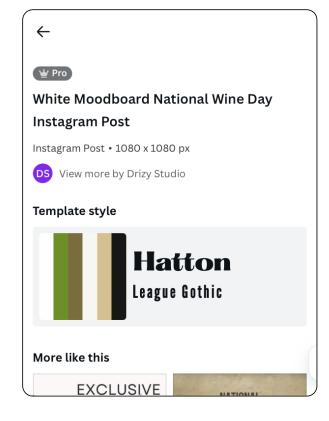


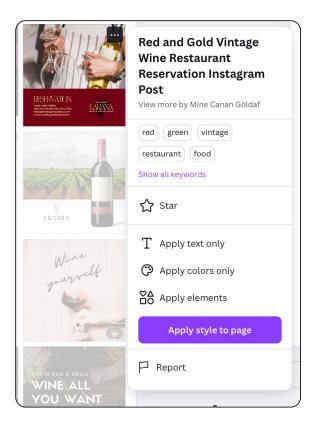
Design Basics



Design and Template Library

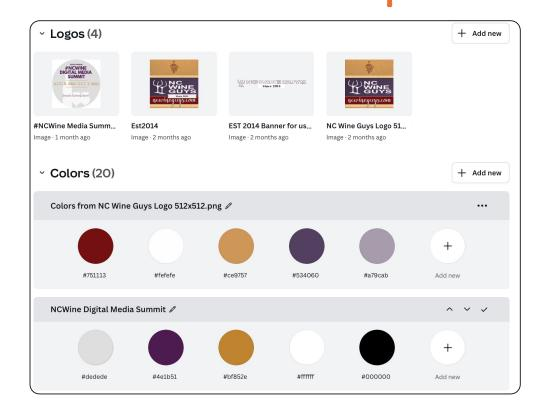


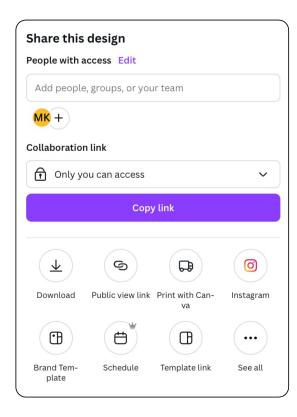




Time Saving Tips & Tricks

- Brand Kit create uniform appearance
- Share Options collaborate, download, and post





Videos

- Can support full length videos or small segments
- Don't have to be complex or long
- Create videos from animations and multi-page images

Video Tips

- Keep videos short
- Use good lighting or natural lighting
- Focus on a clear, concise message



Canva Demo

Thank you for your time!

Joe Brock

joe@ncwineguys.com

Matt Kemberling

matt@ncwineguys.com

Follow Us!

@NCWineGuys

Facebook, Instagram, Threads

http://ncwineguys.com

Download this presentation



http://www.ncwineguys.com/downloads

Video Walk Through:

https://bit.ly/NCWineGuysCanva101